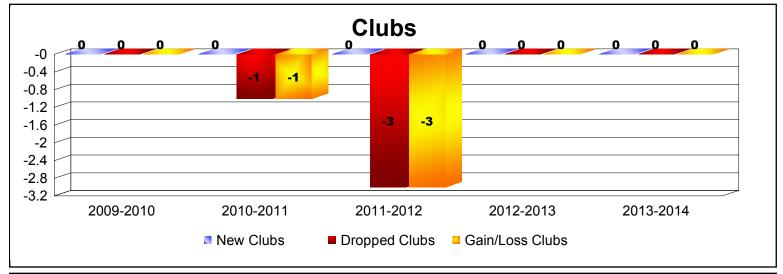
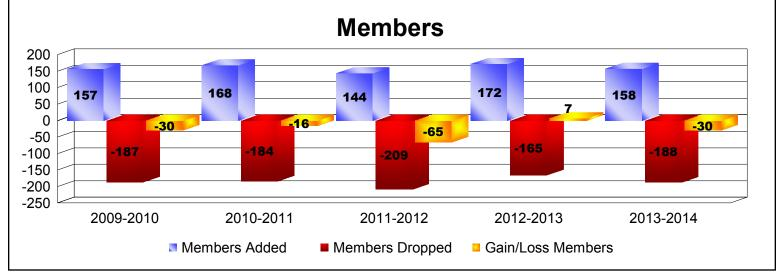
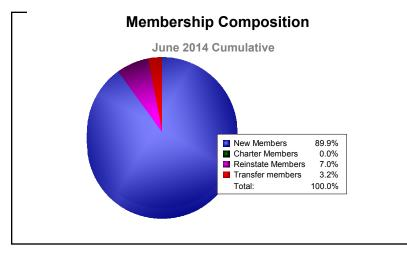
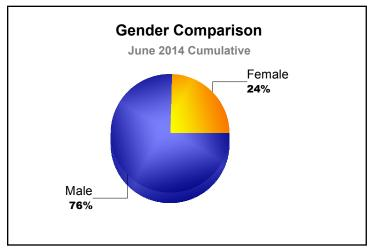
District 27 E1 As of June 2014 Cumulative

Year	New Clubs	Dropped Clubs	Gain/ Loss Clubs	New Members	Charter Members	Reinstate Members	Transfer Members	Total Member Added	Total Members Dropped	Gain/ Loss Members
2009-2010	0	0	0	144	0	5	8	157	-187	-30
2010-2011	0	-1	-1	160	0	6	2	168	-184	-16
2011-2012	0	-3	-3	132	0	7	5	144	-209	-65
2012-2013	0	0	0	156	0	11	5	172	-165	7
2013-2014	0	0	0	142	0	11	5	158	-188	-30
Average	0	-1	-1	147	0	8	5	160	-187	-27









MBR0065 Page 1 of 1 9/2/2014 12:28:54PM